

## 2022-2023

CROWLEY INDEPENDENT SCHOOL DISTRICT



# Oakmont Elementary Quality Report Comprehensive Accountability System

Metrics that Matter to our Community



# ACADEMICS

#### **3RD GRADE MATH**

Approaches Meets

Masters

74%

30%

9%

5TH GRADE READING (Board Goal)

Approaches

Meets

Masters

71%

45%

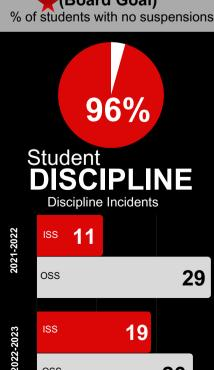
21%

TEA Rating:TBD Baseline Year 2023

#### Positive Student **BEHAVIOR**



#### ★(Board Goal)



In-school suspension Out-of-school suspension

oss

#### Student ENROLLMENT



#### TEACHER Information







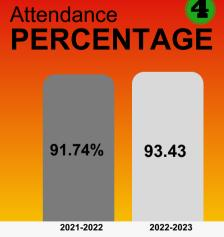
**40 TEACHERS ON CAMPUS** 

#### STUDENT SUPPORTS



Counselors	<b>✓</b>
SEL Specialists	$\checkmark$
Interventionists	$\checkmark$
AFTER SCHOOL PROGRAMS	

21st Century (ACE)	$\checkmark$
Clayton Youth Enrichment	
Tutorials	$\checkmark$



Campus

COMMUNICATION



#### STUDENT CLUBS

Coding

26

- Suits MOC4
  - Kindness Crew Girls in STEM
- Boys in STEM Technology Club

# SOCIAL MEDIA









## 2022-2023

**CROWLEY INDEPENDENT SCHOOL DISTRICT** 



# Oakmont Elementary Quality Report Comprehensive Accountability System



# **Crowley ISD School Board**

Our aspiration in Crowley ISD is to ensure that all students have access to a GREAT SCHOOL and are provided excellent educational experiences so that they achieve their full potential. When our students graduate from Crowley ISD, they will leave with more than a diploma. They will leave with choices and opportunities. We designed this School Quality Report (SQR) to highlight metrics that matter and to share with our community the areas of progress, the areas of opportunity, and the comprehensive quality of each school in Crowley ISD. This SQR is our effort to increase transparency by synthesizing the quantitative metrics with qualitative parent voices to provide a complete assessment of school quality.

Volunteering as a parent has given me a more appreciative perspective for everyone involved in this school as a whole. Being a consistent presence at Oakmont has given me a bigger purpose. It has helped build meaningful relationships with teacher/students/parents. I feel that I am a part of the team and welcomed and loved!

**Heather, Oakmont Parent** 

I appreciate quick access to teacher communication. Getting to experience my children's educational atmosphere first hand. Feeling a sense of comfort if there is ever an emergency situation that my children will be safe.

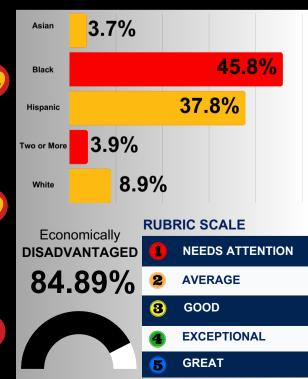
Tamara, Oakmont Parent

My experience as a parent at Oakmont has been amazing and exciting!! I have been able to watch my son grow into an intelligent young man from our experience here at Oakmont! The teachers at Oakmont are great and are sooooo wonderful as well as the principals and staff! Love my Oakmont family!

Ashley, Oakmont Parent

Visit http://crowleyisdtx.org for more details regarding our rubric.

#### **CAMPUS DEMOGRAPHICS**



# SCHOOL ENVIRONMENT

# 立て三

### **GRADED ON 2022-2023 DATA**

CROWLEY INDEPENDENT SCHOOL DISTRICT

# **Crowley ISD Quality Report**

Comprehensive Accountability System Rubric

Metrics that Matter to our Community

#### **RUBRIC SCALE**

- **NEEDS ATTENTION**
- **AVERAGE**
- GOOD
- **EXCEPTIONAL**
- **GREAT**

#### **DISTRICT ASSIGNED SCHOOL QUALITY RATING**

- F
- **2** D

- **6** A

#### POSITIVE STUDENT BEHAVIOR

#### **ELEMENTARY**

- 1 85 or less
- **2** 86-89
- **3** 90-91
- 92-94
- **6** 95 or greater

#### **SECONDARY**

- 69%
- **2** 70-73%
- **3** 74-84%
- **4** 85-91%
- 5 92% or greater

#### FINANCE FUND BALANCE

- Less than 9%
- 2 10-14%
- **3** 14-17%
- **4** 18-19%
- **5** 20%

#### **TEACHER INFORMATION**

Total # of 5 plus year teachers divided by the total # of teachers to get the percentage

- 10-19%
- **20-38%**
- <del>3</del>39-48%
- **4** 59-49%
- 60% or greater

#### STUDENT SUPPORTS

#### **ELEMENTARY**

- **1** 1 out of 6
- 2 out of 6
- 3 out of 6
- 4 out of 6
- **5** 5 out of 6

#### **SECONDARY**

- 2 or less
- 3 out of 6
- **5** 4 out of 5

#### PARENT AND STUDENT ENGAGEMENT OPPORTUNITIES

#### Parent Involvement

- 1) 0
- 5 2 or more
- **2** 1

#### Student Clubs

0

1

- 🕟 5 or more
- **3** 3-4

#### **GRADUATION RATE**

- 89% or less
- 2 89-90%
- 90-92%
- 93-94%
- 95% or greater

#### College, Career and Military Readiness (CCMR)

- 60-70%
- 71-80%
- **81-90%**
- **4** 91-94%
- 95% or greater

#### ATTENDANCE PERCENTAGE

#### **ELEMENTARY**

- 85% or less
- 2 86-89%
- **90-92%**
- **93-94**%
- **95%** or greater

#### **SECONDARY**

- 69%
- 70-73%
- 74-84%
- 85-91%
- 92% or greater

#### REFER TO SECONDARY **RATINGS FOR DISTRICT**

Visit http://crowleyisdtx.org for more details